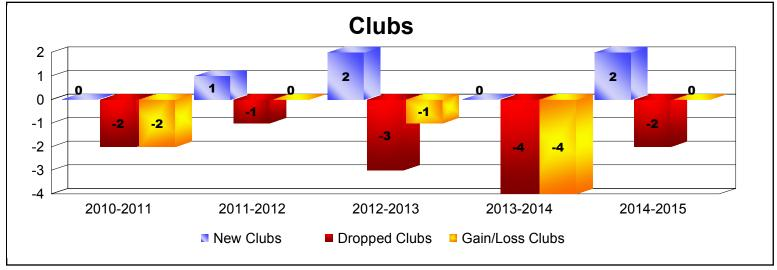
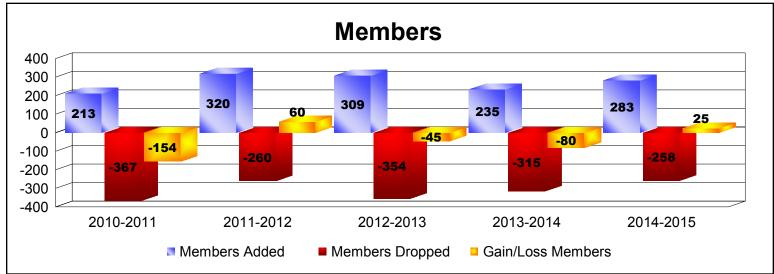
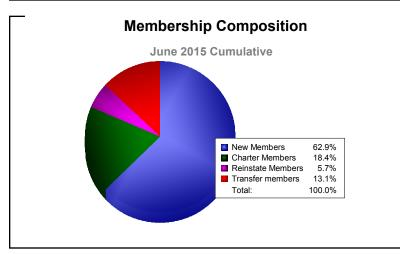
District 35 O

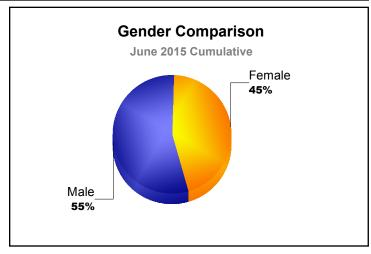
As of June 2015 Cumulative

| Year | New Clubs | Dropped Clubs | Gain/ Loss Clubs | New Members | Charter Members | Reinstate Members | Transfer Members | Total Member Added | Total Members Dropped | Gain/ Loss Members |
|-----------|--------------|------------------|------------------------|----------------|--------------------|----------------------|---------------------|--------------------------|-----------------------------|--------------------------|
| 2010-2011 | 0 | -2 | -2 | 167 | 0 | 12 | 34 | 213 | -367 | -154 |
| 2011-2012 | 1 | -1 | 0 | 206 | 47 | 25 | 42 | 320 | -260 | 60 |
| 2012-2013 | 2 | -3 | -1 | 193 | 54 | 23 | 39 | 309 | -354 | -45 |
| 2013-2014 | 0 | -4 | -4 | 181 | 7 | 19 | 28 | 235 | -315 | -80 |
| 2014-2015 | 2 | -2 | 0 | 178 | 52 | 16 | 37 | 283 | -258 | 25 |
| Average | 1 | -2 | -1 | 185 | 32 | 19 | 36 | 272 | -311 | -39 |









MBR0065 Page 1 of 1 7/23/2015 9:10:52AM